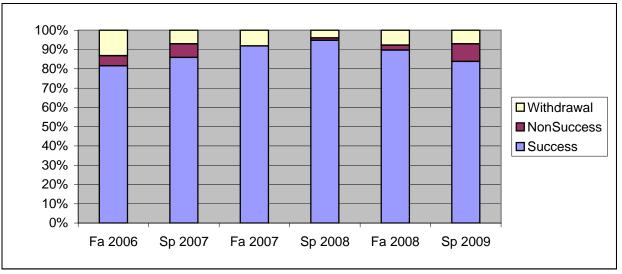
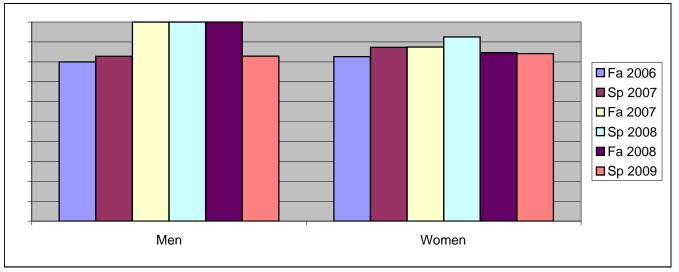
Chabot Success, Non-Success, and Withdrawal Rates By Semester Course: PSYC 2



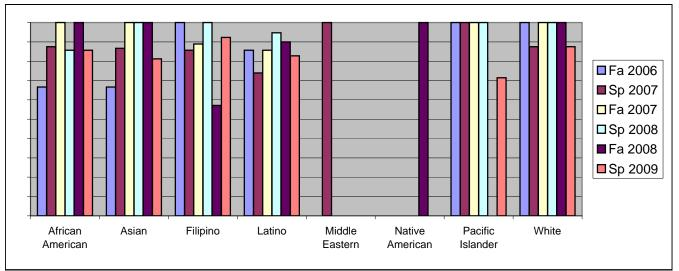
	Fa 2006	Sp 2007	Fa 2007	Sp 2008	Fa 2008	Sp 2009
Success	82%	86%	92%	95%	90%	84%
Non-Success	5%	7%	0%	1%	3%	9%
Withdrawal	13%	7%	8%	4%	8%	7%
Total Percent	100%	100%	100%	100%	100%	100%
Total Enrolled	38	85	37	76	39	99

Chabot Success Rates By Gender and Semester Course: PSYC 2



	Fa 2006	Sp 2007	Fa 2007	Sp 2008	Fa 2008	Sp 2009
Men						
Success	80%	83%	100%	100%	100%	83%
Non-Success	7%	7%	0%	0%	0%	14%
Withdrawal	13%	10%	0%	0%	0%	3%
Total Percent	100%	100%	100%	100%	100%	100%
Total Enrolled	15	29	13	33	12	35
Women						
Success	83%	87%	88%	93%	85%	84%
Non-Success	4%	7%	0%	0%	4%	6%
Withdrawal	13%	5%	13%	8%	12%	10%
Total Percent	100%	100%	100%	100%	100%	100%
Total Enrolled	23	55	24	40	26	63

Chabot Success Rates By Ethnicity and Semester Course: PSYC 2



		Fa 2006	Sp 2007	Fa 2007	Sp 2008	Fa 2008	Sp 2009	
African American								
	Success	67%						
	Non-Success	11%	0%				14%	
	Withdrawal	22%	13%			0%	0%	
	Total Percent	100%						
	Total Enrolled	9	8	2	7	6	7	
Asian								
	Success	67%						
	Non-Success	0%	7%					
	Withdrawal	33%	7%	0%	0%	0%	13%	
	Total Percent	100%	100%	100%	100%	100%	100%	
	Total Enrolled	6	15	7	13	6	16	
Filipino								
	Success	100%	86%	89%	100%	57%	92%	
	Non-Success	0%	14%	0%	0%	14%	0%	
	Withdrawal	0%	0%	11%	0%	29%	8%	
	Total Percent	100%	100%	100%	100%	100%	100%	
	Total Enrolled	3	7	9	11	7	13	
Latino								
	Success	86%	74%	86%	95%	90%	83%	
	Non-Success	14%	17%	0%	0%	0%	14%	
	Withdrawal	0%	9%	14%	5%	10%	3%	
	Total Percent	100%	100%	100%	100%	100%	100%	
	Total Enrolled	7	23	7	19	10	29	
Middle Eastern								
	Success	0%	100%	0%	0%	0%	0%	
	Non-Success	0%	0%	0%	0%	0%	0%	
	Withdrawal	0%	0%	0%	0%	0%	0%	
	Total Percent	0%	100%	0%	0%	0%	0%	
	Total Enrolled	0	1	0	0	0	0	
Native American								
	Success	0%	0%	0%	0%	100%	0%	
	Non-Success	0%	0%	0%	0%	0%	0%	
	Withdrawal	0%	0%	0%	0%	0%	0%	

	Total Percent	0%	0%	0%	0%	100%	0%
	Total Enrolled	0	0	0	0	1	0
Pacific Is	ander						
	Success	100%	100%	100%	100%	0%	71%
	Non-Success	0%	0%	0%	0%	0%	14%
	Withdrawal	0%	0%	0%	0%	0%	14%
	Total Percent	100%	100%	100%	100%	0%	100%
	Total Enrolled	2	3	2	1	0	7
White							
	Success	100%	88%	100%	100%	100%	88%
	Non-Success	0%	0%	0%	0%	0%	6%
	Withdrawal	0%	13%	0%	0%	0%	6%
	Total Percent	100%	100%	100%	100%	100%	100%
	Total Enrolled	5	16	7	16	5	16