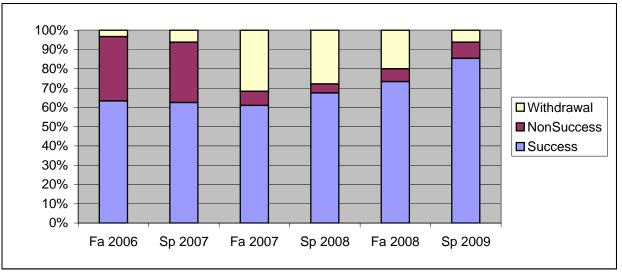
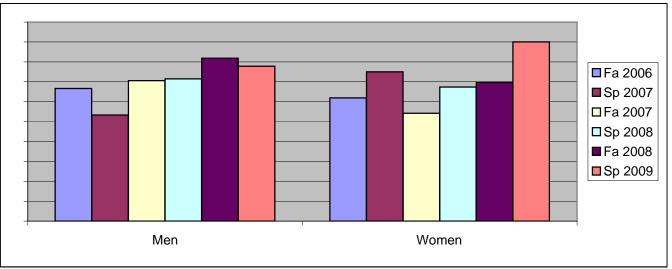
Chabot Success, Non-Success, and Withdrawal Rates By Semester Course: PSYC 8

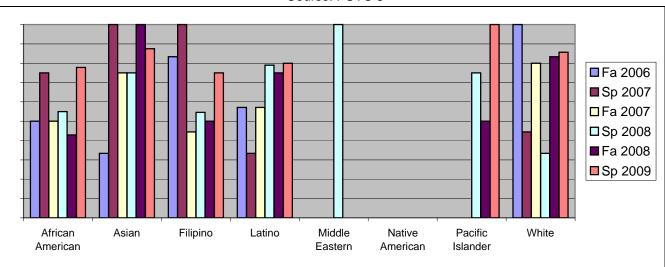


	Fa 2006	Sp 2007	Fa 2007	Sp 2008	Fa 2008	Sp 2009
Success	63%	63%	61%	67%	73%	85%
Non-Success	33%	31%	7%	5%	7%	8%
Withdrawal	3%	6%	32%	28%	20%	6%
Total Percent	100%	100%	100%	100%	100%	100%
Total Enrolled	30	32	41	86	45	48

Chabot Success Rates By Gender and Semester Course: PSYC 8



	Fa 2006	Sp 2007	Fa 2007	Sp 2008	Fa 2008	Sp 2009
Men						
Success	67%	53%	71%	71%	82%	78%
Non-Success	33%	40%	6%	3%	0%	6%
Withdrawal	0%	7%	24%	26%	18%	17%
Total Percent	100%	100%	100%	100%	100%	100%
Total Enrolled	9	15	17	35	11	18
Women						
Success	62%	75%	54%	67%	70%	90%
Non-Success	33%	19%	8%	2%	9%	10%
Withdrawal	5%	6%	38%	30%	21%	0%
Total Percent	100%	100%	100%	100%	100%	100%
Total Enrolled	21	16	24	46	33	30



Chabot Success Rates By Ethnicity and Semester Course: PSYC 8

		Fa 2006	Sp 2007	Fa 2007	Sp 2008	Fa 2008	Sp 2009
African A	American						
	Success	50%	75%	50%	55%	43%	78%
	Non-Success	50%	25%	13%	10%	14%	22%
	Withdrawal	0%	0%	38%	35%	43%	0%
	Total Percent	100%	100%	100%	100%	100%	100%
	Total Enrolled	6	4	8	20	7	9
Asian							
	Success	33%	100%	75%	75%	100%	88%
	Non-Success	50%	0%	0%	0%	0%	13%
	Withdrawal	17%	0%	25%	25%	0%	0%
	Total Percent	100%	100%	100%	100%	100%	100%
	Total Enrolled	6	6	4	20	5	8
Filipino							
	Success	83%	100%	44%	55%	50%	75%
	Non-Success	17%	0%	11%	18%	17%	0%
	Withdrawal	0%	0%	44%	27%	33%	25%
	Total Percent	100%	100%	100%	100%	100%	100%
	Total Enrolled	6	3	9	11	6	4
Latino							
	Success	57%	33%	57%	79%	75%	80%
	Non-Success	43%	67%	0%	0%	8%	10%
	Withdrawal	0%	0%	43%	21%	17%	10%
	Total Percent	100%	100%	100%	100%	100%	100%
	Total Enrolled	7	6	7	19	12	10
Middle E	astern						
	Success	0%	0%	0%	100%	0%	0%
	Non-Success	0%	0%	0%	0%	0%	0%
	Withdrawal	0%	0%	0%	0%	0%	0%

	Total Percent	0%	0%	0%	100%	0%	0%
	Total Enrolled	0	0	0	1	0	0
Native A	merican						
	Success	0%	0%	0%	0%	0%	0%
	Non-Success	0%	0%	0%	0%	0%	0%
	Withdrawal	0%	0%	0%	0%	0%	0%
	Total Percent	0%	0%	0%	0%	0%	0%
	Total Enrolled	0	0	0	0	0	0
Pacific Is	slander						
	Success	0%	0%	0%	75%	50%	100%
	Non-Success	0%	0%	0%	0%	0%	0%
	Withdrawal	0%	0%	0%	25%	50%	0%
	Total Percent	0%	0%	0%	100%	100%	100%
	Total Enrolled	0	0	0	4	2	3
White							
	Success	100%	44%	80%	33%	83%	86%
	Non-Success	0%	33%	10%	0%	0%	0%
	Withdrawal	0%	22%	10%	67%	17%	14%
	Total Percent	100%	100%	100%	100%	100%	100%
	Total Enrolled	2	9	10	3	6	7