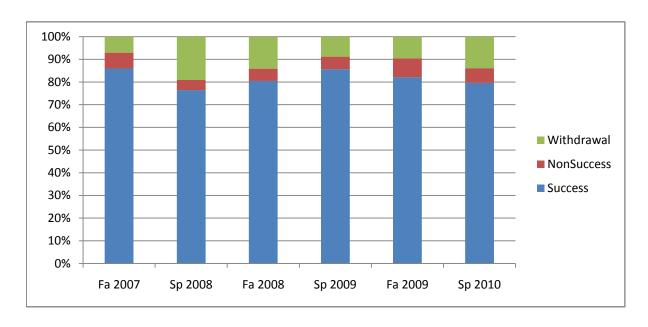
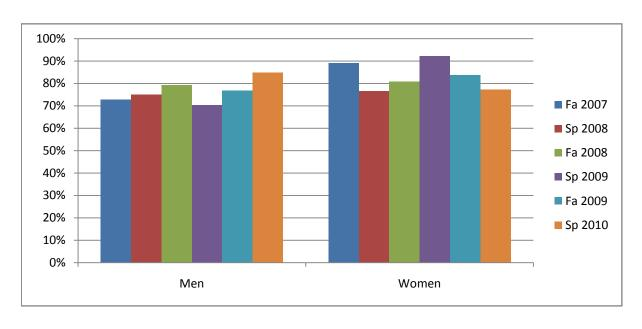
Chabot Success, Non-Success, and Withdrawal Rates By Semester Course: PSYC 12



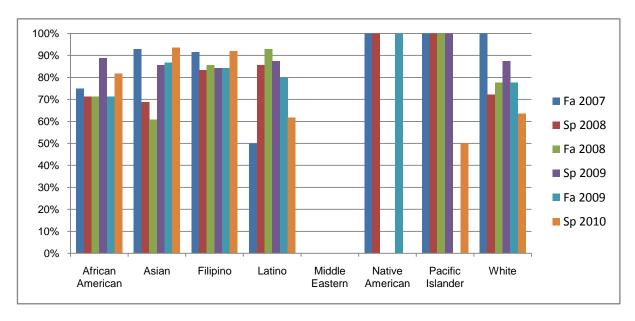
	Fa 2007	Sp 2008	Fa 2008	Sp 2009	Fa 2009	Sp 2010
Success	86%	76%	80%	86%	82%	80%
Non-Success	7%	4%	5%	5%	8%	6%
Withdrawal	7%	19%	14%	9%	10%	14%
Total Percent	100%	100%	100%	100%	100%	100%
Total Enrolled	57	68	92	91	84	108

Chabot Success Rates By Gender and Semester Course: PSYC 12



	Fa 2007	Sp 2008	Fa 2008	Sp 2009	Fa 2009	Sp 2010
Men		-		-		-
Success	73%	75%	79%	70%	77%	85%
Non-Success	9%	13%	8%	11%	8%	0%
Withdrawal	18%	13%	13%	19%	15%	15%
Total Percent	100%	100%	100%	100%	100%	100%
Total Enrolled	11	16	24	27	13	33
Women						
Success	89%	76%	81%	92%	84%	77%
Non-Success	7%	2%	4%	3%	9%	9%
Withdrawal	4%	22%	15%	5%	7%	13%
Total Percent	100%	100%	100%	100%	100%	100%
Total Enrolled	46	51	68	64	68	75

Chabot Success Rates By Ethnicity and Semester Course: PSYC 12



		Fa 2007	Sp 2008	Fa 2008	Sp 2009	Fa 2009	Sp 2010
African A	merican		•				
	Success	75%	71%	71%	89%	71%	82%
	Non-Success	0%	14%	14%	0%	14%	18%
	Withdrawal	25%	14%	14%	11%	14%	0%
	Total Percent	100%	100%	100%	100%	100%	100%
	Total Enrolled	4	7	7	9	7	11
Asian							
	Success	93%	69%	61%	86%	87%	94%
	Non-Success	0%	6%	4%	10%	13%	3%
	Withdrawal	7%	25%	35%	5%	0%	3%
	Total Percent	100%	100%	100%	100%	100%	100%
	Total Enrolled	14	16	23	21	15	31
Filipino							
	Success	92%	83%	86%	84%	84%	92%
	Non-Success	8%	8%	10%	0%	5%	0%
	Withdrawal	0%	8%	5%	16%	11%	8%
	Total Percent	100%	100%	100%	100%	100%	100%
	Total Enrolled	12	12	21	19	19	25
Latino							
	Success	50%	86%	93%	88%	80%	62%
	Non-Success	25%	0%	7%	0%	10%	14%
	Withdrawal	25%	14%	0%	13%	10%	24%
	Total Percent	100%	100%	100%	100%	100%	100%
	Total Enrolled	8	7	14	8	20	21
Middle E	astern						
	Success	0%	0%	0%	0%	0%	0%
	Non-Success	0%	0%	0%	0%	0%	0%
	Withdrawal	0%	0%	0%	0%	0%	0%

	Total Percent	0%	0%	0%	0%	0%	0%
	Total Enrolled	0	0	0	0	0	0
Native A	merican						
	Success	100%	100%	0%	0%	100%	0%
	Non-Success	0%	0%	0%	0%	0%	0%
	Withdrawal	0%	0%	0%	0%	0%	0%
	Total Percent	100%	100%	0%	0%	100%	0%
	Total Enrolled	1	1	0	0	1	0
Pacific Is	slander						
	Success	100%	100%	100%	100%	0%	50%
	Non-Success	0%	0%	0%	0%	0%	0%
	Withdrawal	0%	0%	0%	0%	0%	50%
	Total Percent	100%	100%	100%	100%	0%	100%
	Total Enrolled	2	1	4	1	0	4
White							
	Success	100%	72%	78%	88%	78%	64%
	Non-Success	0%	0%	0%	4%	6%	9%
	Withdrawal	0%	28%	22%	8%	17%	27%
	Total Percent	100%	100%	100%	100%	100%	100%
	Total Enrolled	12	18	9	24	18	11