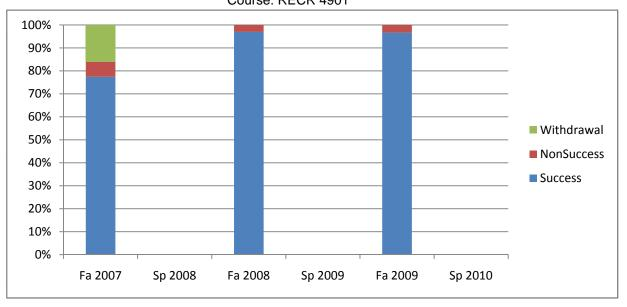
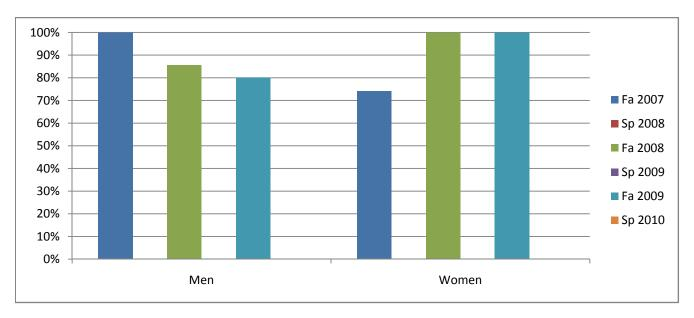
Chabot Success, Non-Success, and Withdrawal Rates By Semester Course: RECR 4901



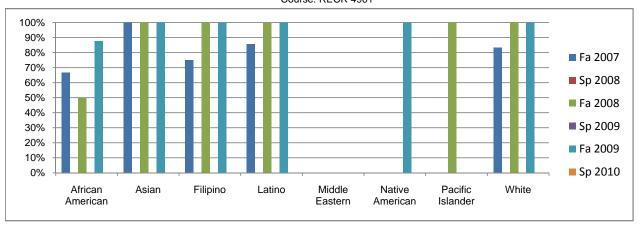
	Fa 2007	Sp 2008	Fa 2008	Sp 2009	Fa 2009	Sp 2010
Success	77%	0%	97%	0%	97%	0%
Non-Success	6%	0%	3%	0%	3%	0%
Withdrawal	16%	0%	0%	0%	0%	0%
Total Percent	100%	0%	100%	0%	100%	0%
Total Enrolled	31	0	33	0	30	0

Chabot Success Rates By Gender and Semester Course: RECR 4901



	Fa 2007	Sp 2008	Fa 2008	Sp 2009	Fa 2009	Sp 2010
Men						
Success	100%	0%	86%	0%	80%	0%
Non-Success	0%	0%	14%	0%	20%	0%
Withdrawal	0%	0%	0%	0%	0%	0%
Total Percent	100%	0%	100%	0%	100%	0%
Total Enrolled	4	0	7	0	5	0
Women						
Success	74%	0%	100%	0%	100%	0%
Non-Success	7%	0%	0%	0%	0%	0%
Withdrawal	19%	0%	0%	0%	0%	0%
Total Percent	100%	0%	100%	0%	100%	0%
Total Enrolled	27	0	26	0	22	0

Chabot Success Rates By Ethnicity and Semester Course: RECR 4901



		Fa 2007	Sp 2008	Fa 2008	Sp 2009	Fa 2009	Sp 2010
African A	merican						
	Success	67%	0%	50%	0%	88%	0%
	Non-Success	33%	0%	50%	0%	13%	0%
	Withdrawal	0%	0%	0%	0%	0%	0%
	Total Percent	100%	0%	100%	0%	100%	0%
	Total Enrolled	3	0	2	0	8	0
Asian							
	Success	100%	0%	100%	0%	100%	0%
	Non-Success	0%	0%	0%	0%	0%	0%
	Withdrawal	0%	0%	0%	0%	0%	0%
	Total Percent	100%	0%	100%	0%	100%	0%
	Total Enrolled	3	0	6	0	2	0
Filipino							
-	Success	75%	0%	100%	0%	100%	0%
	Non-Success	0%	0%	0%	0%	0%	0%
	Withdrawal	25%	0%	0%	0%	0%	0%
	Total Percent	100%	0%	100%	0%	100%	0%
	Total Enrolled	8	0	9	0	6	0
Latino							
	Success	86%	0%	100%	0%	100%	0%
	Non-Success	0%	0%	0%	0%	0%	0%
	Withdrawal	14%	0%	0%	0%	0%	0%
	Total Percent	100%	0%	100%	0%	100%	0%
	Total Enrolled	7	0	2	0	5	0
Middle Ea		,	Ū	_	Ū	3	Ū
Middle Le	Success	0%	0%	0%	0%	0%	0%
	Non-Success	0%	0%	0%	0%	0%	0%
	Withdrawal	0%	0%	0%	0%	0%	0%
	Total Percent	0%	0%	0%	0%	0%	0%
	Total Enrolled	0	0%	0 % 0	0 %	0%	0 %
Native An		U	U	U	U	U	U
Native All	Success	0%	0%	0%	0%	100%	0%
	Non-Success	0%	0%	0%	0%	0%	0%
	Withdrawal	100%	0%	0%	0%	0%	0%
	Total Percent	100%	0%	0%	0%	100%	0%
B	Total Enrolled	1	0	0	0	1	0
Pacific Is		00/	00/	4000/	00/	00/	00/
	Success	0%	0%	100%	0%	0%	0%
	Non-Success	0%	0%	0%	0%	0%	0%
	Withdrawal	0%	0%	0%	0%	0%	0%
	Total Percent	0%	0%	100%	0%	0%	0%
	Total Enrolled	0	0	2	0	0	0
White							
	Success	83%	0%	100%	0%	100%	0%
	Non-Success	0%	0%	0%	0%	0%	0%
	Withdrawal	17%	0%	0%	0%	0%	0%
	Total Percent	100%	0%	100%	0%	100%	0%
	Total Enrolled	6	0	10	0	7	0