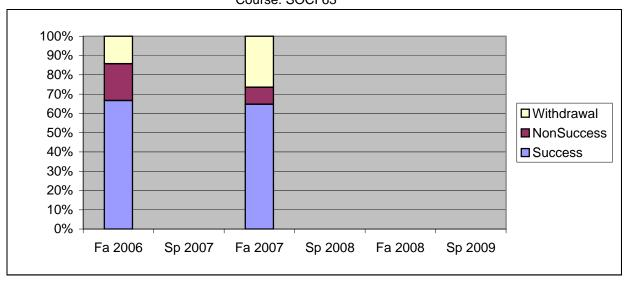
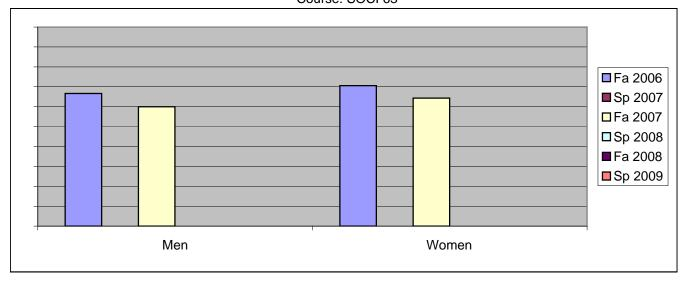
Chabot Success, Non-Success, and Withdrawal Rates By Semester Course: SOCI 63



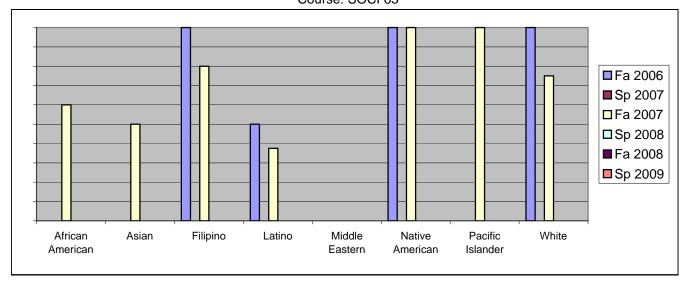
	Fa 2006	Sp 2007	Fa 2007	Sp 2008	Fa 2008	Sp 2009
Success	67%	0%	65%	0%	0%	0%
Non-Success	19%	0%	9%	0%	0%	0%
Withdrawal	14%	0%	26%	0%	0%	0%
Total Percent	100%	0%	100%	0%	0%	0%
Total Enrolled	21	0	34	0	0	0

Chabot Success Rates By Gender and Semester Course: SOCI 63



	Fa 2006	Sp 2007	Fa 2007	Sp 2008	Fa 2008	Sp 2009
Men		-		-		-
Success	67%	0%	60%	0%	0%	0%
Non-Success	33%	0%	0%	0%	0%	0%
Withdrawal	0%	0%	40%	0%	0%	0%
Total Percent	100%	0%	100%	0%	0%	0%
Total Enrolled	3	0	5	0	0	0
Women						
Success	71%	0%	64%	0%	0%	0%
Non-Success	12%	0%	11%	0%	0%	0%
Withdrawal	18%	0%	25%	0%	0%	0%
Total Percent	100%	0%	100%	0%	0%	0%
Total Enrolled	17	0	28	0	0	0

Chabot Success Rates By Ethnicity and Semester Course: SOCI 63



		Fa 2006	Sp 2007	Fa 2007	Sp 2008	Fa 2008	Sp 2009
African A	merican						
	Success	0%	0%		0%		
	Non-Success	100%	0%		0%		
	Withdrawal	0%	0%		0%	0%	0%
	Total Percent	100%	0%		0%	0%	0%
	Total Enrolled	1	0	5	0	0	0
Asian							
	Success	0%	0%		0%	0%	0%
	Non-Success	0%	0%	25%	0%	0%	0%
	Withdrawal	100%	0%	25%	0%	0%	0%
	Total Percent	100%	0%	100%	0%	0%	0%
	Total Enrolled	1	0	4	0	0	0
Filipino							
	Success	100%	0%	80%	0%	0%	0%
	Non-Success	0%	0%	20%	0%	0%	0%
	Withdrawal	0%	0%	0%	0%	0%	0%
	Total Percent	100%	0%	100%	0%	0%	0%
	Total Enrolled	7	0	10	0	0	0
Latino							
	Success	50%	0%	38%	0%	0%	0%
	Non-Success	25%	0%	0%	0%	0%	0%
	Withdrawal	25%	0%	63%	0%	0%	0%
	Total Percent	100%	0%	100%	0%	0%	0%
	Total Enrolled	8	0	8	0	0	0
Middle Ea	stern						
	Success	0%	0%	0%	0%	0%	0%
	Non-Success	0%	0%	0%	0%	0%	0%
	Withdrawal	0%	0%	0%	0%	0%	0%
	Total Percent	0%	0%	0%	0%	0%	0%
	Total Enrolled	0	0	0	0	0	0
Native American							
	Success	100%	0%	100%	0%	0%	0%
	Non-Success	0%	0%	0%	0%	0%	0%
	Withdrawal	0%	0%	0%	0%	0%	0%

	Total Percent	100%	0%	100%	0%	0%	0%
	Total Enrolled	1	0	1	0	0	0
Pacific Is	slander						
	Success	0%	0%	100%	0%	0%	0%
	Non-Success	100%	0%	0%	0%	0%	0%
	Withdrawal	0%	0%	0%	0%	0%	0%
	Total Percent	100%	0%	100%	0%	0%	0%
	Total Enrolled	1	0	1	0	0	0
White							
	Success	100%	0%	75%	0%	0%	0%
	Non-Success	0%	0%	0%	0%	0%	0%
	Withdrawal	0%	0%	25%	0%	0%	0%
	Total Percent	100%	0%	100%	0%	0%	0%
	Total Enrolled	2	0	4	0	0	0