SPRING 2022 FACT SHEET (Preliminary)

Chabot College

WWW.CHABOTCOLLEGE.EDU

Student Enrollment

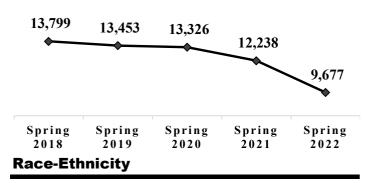
ГНАВОТ

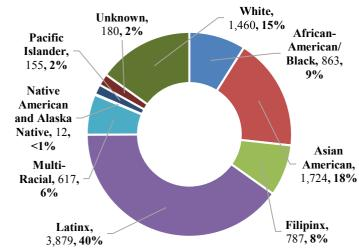
OLIFG

Unduplicated Headcount	9 <u>,677</u>
Full-Time Equivalent (FTES)	3,183*

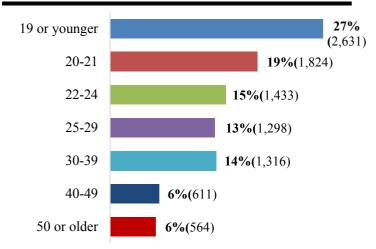
*From the CLPCCD Argos Tool, as of 4/25/22 (no exclusions)

Five-Year Trend (Headcount)

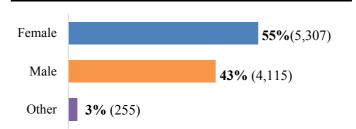




Age



Gender



Citizenship

U.S. Citizen	8,361	86%
Permanent Resident	826	9%
Student Visa	63	1%
Other	427	4%

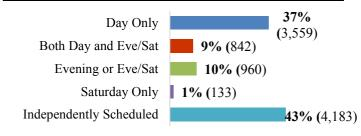
Attendance Status

Full Time 12 or more units	32% (3,124)
Part Time 6 to 11.5 units	36% (3,524)
Part Time 0.5 to 5.5 units	29% (2,835)
Non-credit units only	2% (194)

Educational Goal

Transfer (with/without AA/AS)	5,442	<u>56%</u>
AA/AS Degree only	795	8%
Occupational certificate or job training	1,446	15%
Personal development	659	<u>7%</u>
Undecided	1,025	11%
Other / Unknown	310	<u>3%</u>

Enrollment Pattern



Annual Enrollment (2021-2022)

Unduplicated Headcount (Sum20, Fall 20 & Spr 21) 19,590

SPRING 2022 FACT SHEET (Preliminary)

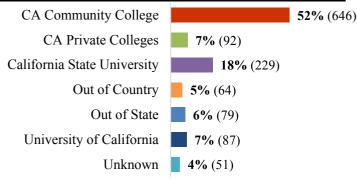
Other cities

Chabot College | www.chabotcollege.edu

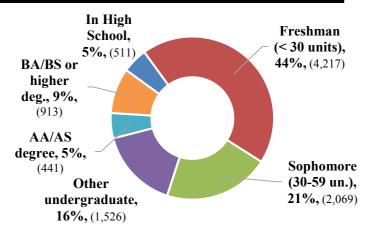
Enrollment Status

First time any college	630	7%
First time transfer	662	7%
Returning transfer	586	6%
Returning	6	<1%
Continuing	7,440	77%
In High School	353	<u>4%</u>

Transfer Students: Previous College



Student Educational Level



Residence (cities with 100+ students) Hayward* 3,035 31% 14% San Leandro* 1,371 Castro Valley* 710 7% Oakland* 606 6% Union City 604 6% San Lorenzo* 504 5% Fremont 416 4% Livermore* 265 3% 211 2% Tracy 2% Pleasanton* 210 Dublin* 163 2% Newark 123 1%

Note: *Cities in the District include Castro Valley, Hayward, San Leandro, San Lorenzo, Union City, Dublin, Livermore, and Pleasanton.

1.459

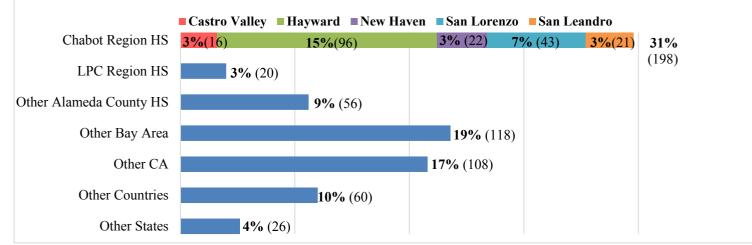
15%

Official Residence (tuition purposes)

California Resident	9,391	97%
Out-of-state	149	2%
Out-of-country	137	1%

Note: "California Resident" category includes students who are exempt by law from paying non-resident tuition fees.

High School Districts (of First Time College Students)



Source: Chabot-Las Positas Institutional Research Dataset, Spring 2022 Census Count 4/22/2022