

FALL 2020 FACT SHEET FINAL

Chabot College

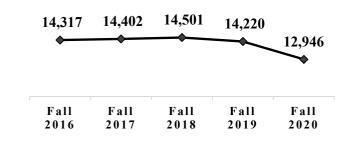
WWW.CHABOTCOLLEGE.EDU

Student Enrollment

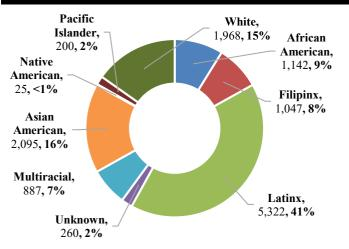
Unduplicated Headcount	12,946
Full-Time Equivalent (FTES)	4,233*

*From the CLPCCD Argos Tool, as of 3/29/2021 (no exclusions)

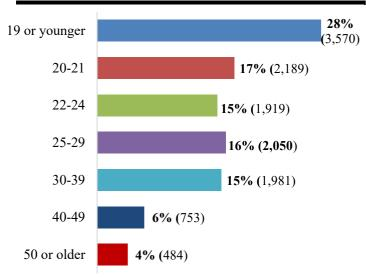
Five-Year Trend (Headcount)



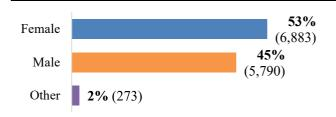
Race-Ethnicity



Age



Gender



Citizenship

U.S. Citizen	11,276	<u>87%</u>
Permanent Resident	1,086	<u>8%</u>
Student Visa	64	<1%
Other	520	<u>4%</u>

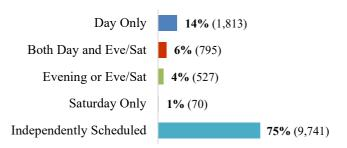
Attendance Status

Full Time 12 or more units	32% (4,125)
Part Time 6 to 11.5 units	40% (5,222)
Part Time 0.5 to 5.5 units	27% (3,472)
Non-credit units only	1% (127)

Educational Goal

Transfer (with/without AA/AS)	7,065	55%
AA/AS Degree only	1,005	<u>8%</u>
Occupational certificate or job training	2,190	17%
Personal development	818	<u>6%</u>
Undecided	1,415	11%
Other / Unknown	453	<u>3%</u>

Enrollment Pattern



Annual Enrollment (2019-2020)

Unduplicated Headcount (Sum19, Fall 19 & Spr 20) 21,066



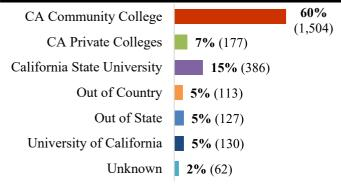
FALL 2020 FACT SHEET FINAL

Chabot Colleg WWW.CHABOTCOLLEGE.EDU

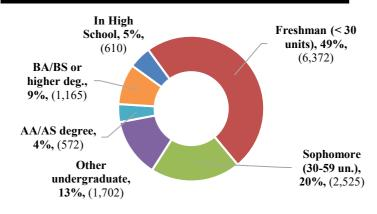
Enrollment Status

First time any college	2,147	17%
First time transfer	1,141	<u>9%</u>
Returning transfer	1,358	10%
Returning	6	<1%
Continuing	7,880	61%
In High School	414	3%

Transfer Students: Previous College



Student Educational Level



Residence (cities with 100+ students)				
Hayward*	4,018	31%		
San Leandro*	1,731	13%		
Union City*	939	7%		
Castro Valley*	870	7%		
Oakland	834	6%		
San Lorenzo*	637	5%		
Fremont	556	4%		
Livermore*	324	3%		
Tracy	269	2%		
Pleasanton*	231	2%		
Dublin*	228	2%		
Newark	192	1%		
Alameda	123	1%		
San Jose	112	1%		
San Diego	103	1%		
Other cities	1,779	14%		

Note: *Cities in the District include Castro Valley, Hayward, San Leandro, San Lorenzo, Union City, Dublin, Livermore, and Pleasanton.

Official Residence (tuition purposes)

California Resident	12,536	97%
Out-of-state	253	2%
Out-of-country	157	1%

Note: "California Resident" category includes students who are exempt by law from paying non-resident tuition fees.

High School Districts (of First Time College Students)

Castro Valley Hayward New Haven San Lorenzo San Leandro Other								
Chabot Region HS	7%(153)	21%((456)	9% (182)	13% (166)	10% (252)	<1% (1)	56%
LPC Region HS	5%	(116)						(1,210)
Other Alameda County HS		13% (2	270)					
Other Bay Area		7% (142)						
Other CA		9% (197)						
Other Countries	5%	(99)						
Other States	2% (.	33)						

Source: Chabot-Las Positas Institutional Research Dataset, Fall 2020 Final Count 4/01/2021

Desiden o (aitian with 100+ students)